## **Rack Adapter Panel**

GRA-422



Assembly Manual
GW INSTEK PART NO. 82RA-42200M01

This assembly manual contains proprietary information, which is protected by copyrights. All rights are reserved. No part of this manual may be photocopied, reproduced or translated to another language without prior written consent of Good Will company.

The information in this manual was correct at the time of printing. However, Good Will continues to improve products and reserves the rights to change specification, equipment, and maintenance procedures at any time without notice.

Good Will Instrument Co., Ltd. No. 7-1, Jhongsing Rd., Tucheng Dist., New Taipei City 236, Taiwan.







# **GRA-422**

The GRA-422 rack mount is suited for various meters, which include GDM-906X Series, GDM-8261A/8255A/8351/834X Series, LCR-6000 Series, GBM-Series and GPM-8310/8213. The GRA-422 can accommodate a 2U-sized rack. Only one meter unit can be used with the GRA-422 rack adapter.

#### Rack Mount Adapter Component List

**Description** Please check to make sure all the components of the

BMS M4x10

GRA-422 rack mount kit are provided.

Item Part NO. Description QTY

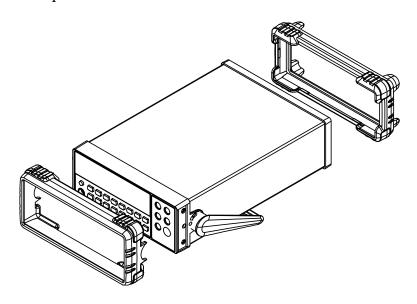
1 62RA-422HP101 PANELS 2

M4 SIZED SCREWS

### Assembly

Initial setup

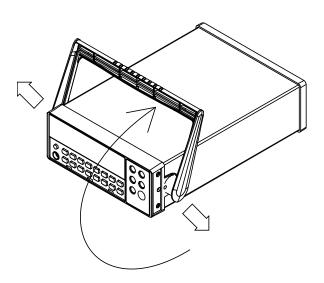
1. Remove the protective rubber casing from the front and rear panels.



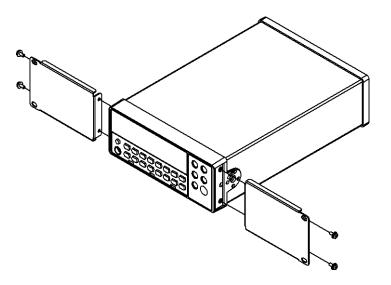


#### 2. Remove the handle:

Pull both bases of the handle outwards slightly.
Bring the handle to its upmost position.
Pull both bases of the handle outwards and remove the handle completely.



3. Screw the panels to the DMM using the supplied M4 screws.





# Specification

#### **Rack Dimensions**

